


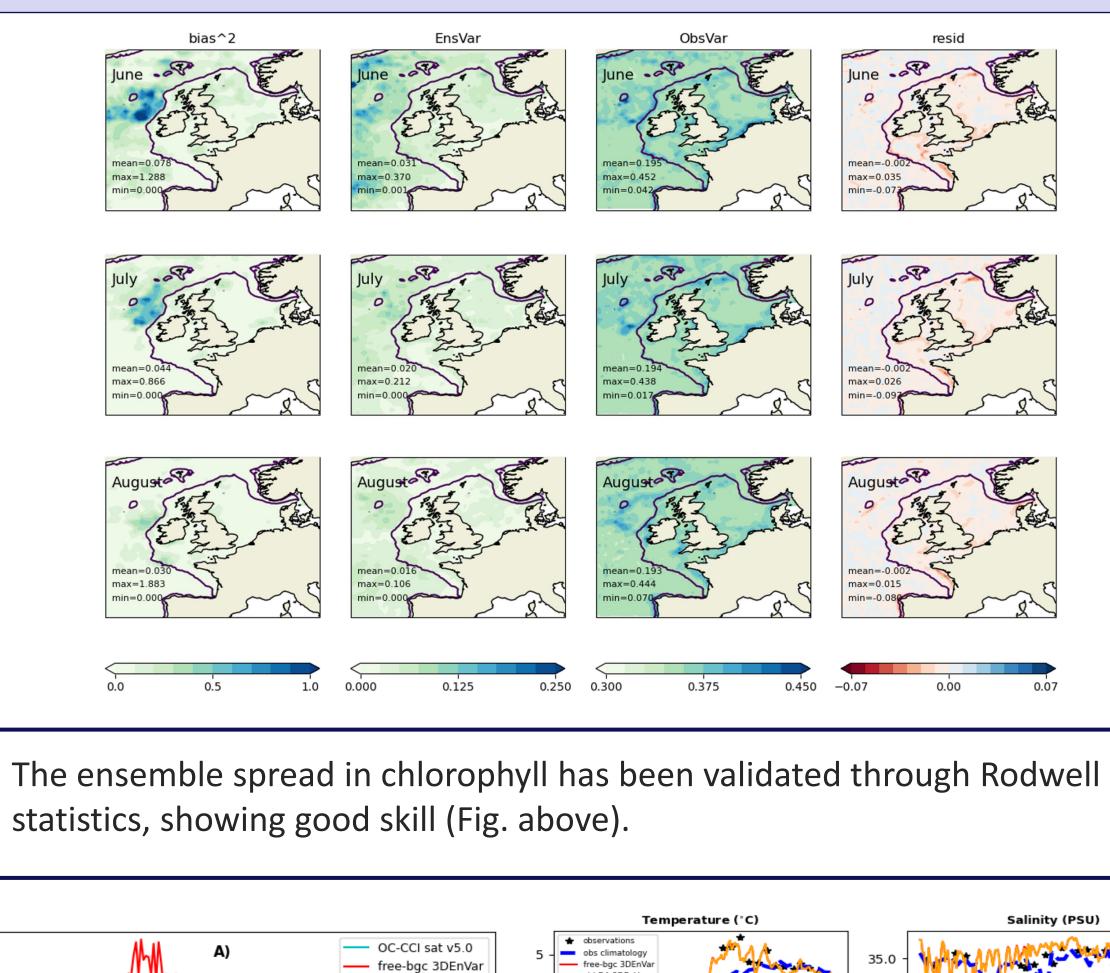


New ensemble-variational data assimilation system for marine biogeochemistry on the North-West European Shelf (NWES)

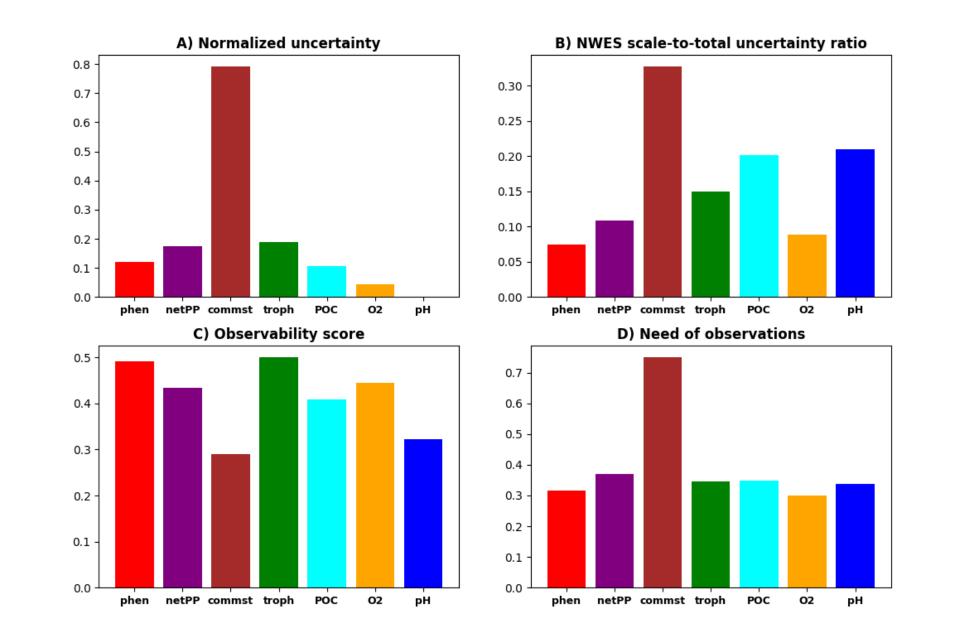
Jozef Skakala (PML, NCEO), David Ford (Met Office), Alison Fowler (University of Reading), Daniel Lea (Met Office), Matthew Martin (Met Office) and Stefano Ciavatta (MOi)

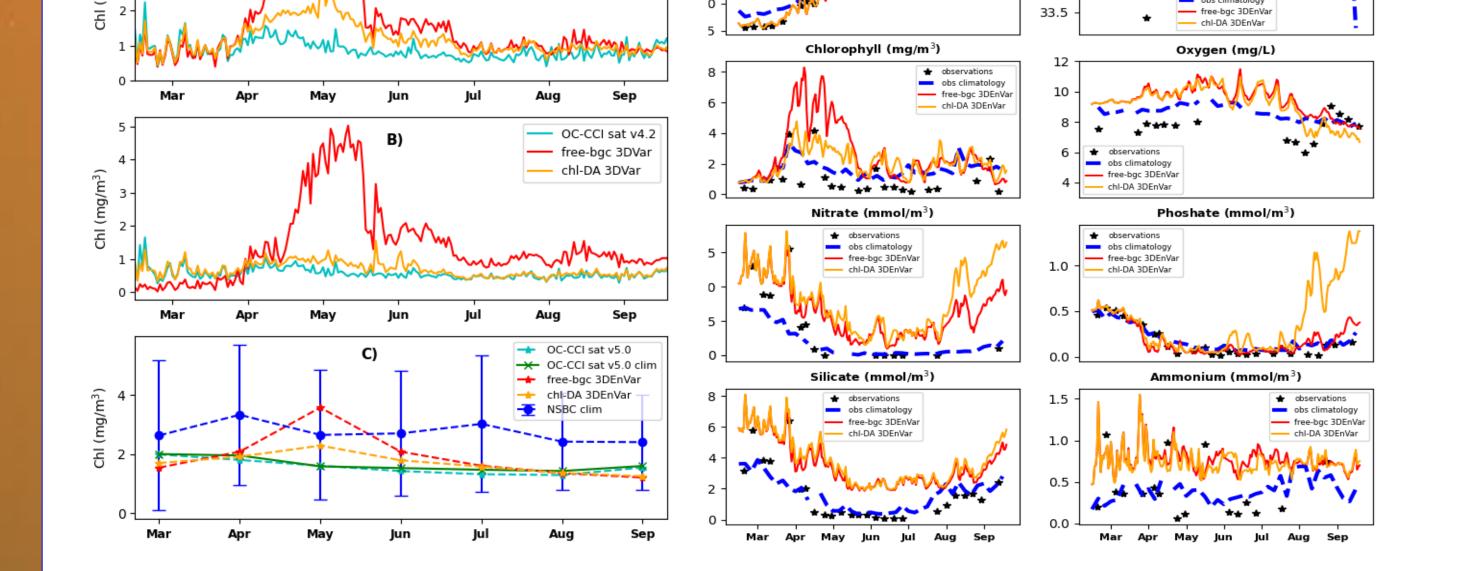
We have transferred existing developments in ensemblevariational/hybrid DA for physics on the global domain, to the NWES domain and the coupled physics-biogeochemistry NEMO-FABM-ERSEM model. We have designed new ensembles based on NEMO model (spatio-temporally varying) parameter perturbations, ERSEM model parameter perturbations, atmospheric forcing and observation perturbations. 30 member ensembles were run and used in ensemble-NEMOVAR system, providing information on flow-dependent background variances and spatial correlations. The system was used to assimilate satellite SST, T & S in situ observations, OC satellite and glider total chlorophyll.





Annual mean values and uncertainty of the different target indicators. The indicators are less uncertain on the Shelf (bathymetry < 200m)

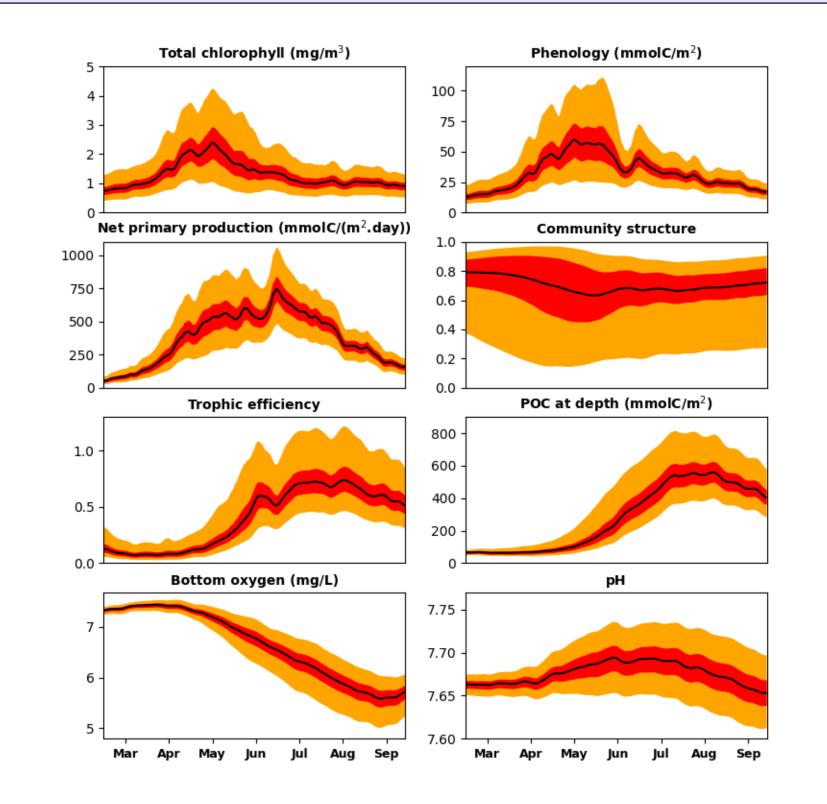





chl-DA 3DEnVar

- chl-DA 3DEnVar

The Figures above show performance of the ensemble-NEMOVAR system compared to standard NEMOVAR reanalysis assimilating the same data.



We developed number of metrics to characterize observability of target indicators and the need for observations. The indicator that needs to be observed with the highest priority is the phytoplankton community structure. The Figure below indicates that the region where observations are needed most are the UK coastal waters.



We analyzed uncertainty of several ecosystem target indicators for net primary production, phytoplankton community structure, dissolved oxygen, carbon export, ocean acidity, phenology. The most uncertain is the phytoplankton community structure. **Reference:** Skákala J, Ford D, Fowler A, Lea D, Martin MJ, Ciavatta S. How uncertain and observable are marine ecosystem indicators in shelf seas?.

SEAMLES

Progress in Oceanography. 2024 Jun 1;224:103249.

Acknowlegments:

This work was funded by the EU Horizon project SEAMLESS

