





The dishwasher tables you need!

odulo

Exclusivity!

Stainless steel construction with HDPE500 sides and sliding areas

(high density polyethylene)



Many possible configurations



Easy and intuitive assembly



Fast delivery





New range of roller sliding tables





Clever combinations of standard elements to quickly adapt to all your project specifications.



Stainless steel construction with HDPE500 sides

(high density polyethylene).



Time savings on installation:

- Easy mounting with sealed clamps
 - V-grooves under each table for quick and safe run of the limit switch cable.

Why choose **HDPE500?**



No risk of cuts for installers or users during cleaning.



The use of HDPE allows for a perfect seal between each table, which no longer has to be made by the installer.



Durable and efficient (100 year service life).



High resistance to temperature variations, corrosion, abrasion and most acids and solvents.



Unbreakable: extremely resistant to external shocks.



Lightness: easy handling.



Ecological: infinitely recyclable material with a small environmental footprint.



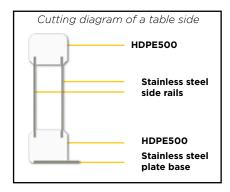


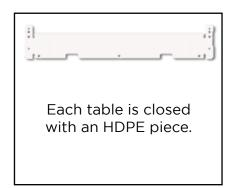
Technical characteristics


This range consists of tables (straight or curved) in stainless steel and HDPE as well as full stainless steel modules.

Each table is independent (1 drain with siphon and PVC bung per table).

Our tables consist of a stainless steel base with a diamond top and drain, stainless steel edges, and 4 HDPE glide strips.



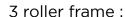







Each table consists of a series of removable stainless steel frames (length 280 mm) each equipped with 3 PVC rollers.

All our modulo tables are equipped with 2 V-shaped cable ducts so that the electric cable for the limit switch connection (TLMFC) can be placed on the right or left side quickly and safely.



- Small footprint : ideal for the washing machine
- Lightness for easy handling to reduce musculoskeletal disorders






Roller tables

Ref.	Length (mm)	Number of racks (500x500 mm)	No. of stainles steel frames (length 280 mm with 3 PVC rolls)	Number of hoops bases	Weight (kg)
TLM620	620	1	2	1	18
TLM900	900	1	3	1	24
TLM1180	1180	2	4	1	30
TLM1460	1460	2	5	1	36
TLM1740	1740	3	6	1	42
TLM2020	2020	4	7	2	51

All of the above straight tables are supplied flat with a single hoop base (except TLM2020 / 2 hoops).















TLM620

TLM1180

TLM2020

- Stainless steel tray, interior width 550 mm
- Base ; in Ø 38 mm round stainless steel tube, mounted on adjustable ABS jacks
- Centre outlet with drain 40/49 mm
- PVC rollers length 500 mm and Ø 40 mm, stainless steel pins and balls, mounted on frame with crushed folds
- Stainless steel legs and frames, PVC rollers and HDPE sides
- Designed for the sliding of 500 x 500 mm baskets
- Sliding height: 875 mm (adjustable to +/- 15 mm)
- Supplied with drain and PVC trap
- All our modulo tables are equipped with V-shaped cable ducts as standard.

Roller tables

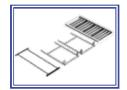




with low stainless steel shelf with racks

Ref.	Length (mm)	Number of racks (500x500 mm)	No. of stainless steel frames (length 280 mm with 3 PVC rolls)	Number of hoops bases	Weight (kg)
TLMEG620	620	1	2	2	23
TLMEG900	900	1	3	2	30
TLMEG1180	1180	2	4	2	36
TLMEG1460	1460	2	5	2	42
TLMEG1740	1740	3	6	2	48,5
TLMEG2020	2020	4	7	2	55





- Delivered with a low stainless steel shelf with racks
- 2 hoops bases with ABS jacks included









TLMEG1180 TLMEG2020

Low stainless steel shelf rack only

delivered without roll bar*

Ref.	Length (mm)	Weight (kg)
EGM620	620	1,5
EGM900	900	1,9
EGM1180	1180	2,3
EGM1460	1460	2,7
EGM1740	1740	3,1



*Please note : if the modulo table has only one hoop base, remember to order a second hoop base (see page 9).





Roller table with sink

Ref.	Length (mm)	1 tank 1 backrest and 1 backsplash	Number of hoops bases	Weight (kg)
TLMD44	620	1 sink of 400x400xP250 mm	1	22
TLMD54	620	1 sink of 500x400xP250 mm	1	23





Delivered with a hoop base

(to be mounted directly on the table if TLMD44 or on the previous straight table if TLMD54).







Roller curves

As a rule, the design of the roller curve is identical to the straight table. The HDPE parts are machined in the shape of a curve and contain edges that follow the shape.

The roller frames are specific to this model to follow the curved shape.

Sliding height	: 875 mm		
Ref.	Dimensions (mm)	Number of hoops bases	Weight
			(kg)
TLMA90	900 × 900	1	27



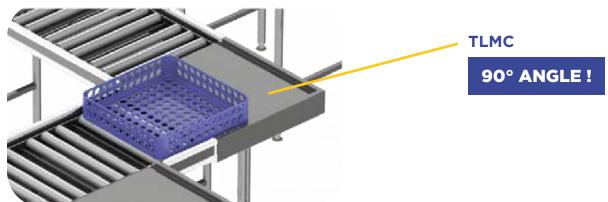


Angle return module

This smooth stainless steel module allows the installation in « L » shape without modification of the standard straight tables hanging on it.

Ref.	Dimensions (mm)	Number of hoops bases	Weight
			(kg)
TLMC	600 x 600 x H 875	1	14












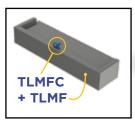
Options and accessories



Stainless steel table lock

In the case of the last table, it is necessary to close it with this smooth stainless steel module.

Hanging with M5 screws (supplied).



Paddle switch



The TLMFC limit switch must be installed on an existing TLMF lock (to be ordered at the same time or afterwards).




Smooth connection « Table extension »

It is sometimes necessary to extend a table to fit the size requirements of the job site. We can add a spacer module of the desired length (from 80 to 150 mm to be specified when ordering). Tool-free assembly by tightening knurled hand screws.



Can be positioned anywhere between two straight tables




Standard washing machine hook

Hanging with M5 screws (supplied).



Side of the standard hook



All stainless steel jaw

Allows to hang 2 roller tables between them. Tool-free assembly by tightening bolts and screws.



Must be ordered separately when purchasing 2 modulo tables to be connected together.



Specific washing machine hook

Thank you to give the references of the dishwasher imperatively with the order.

Hanging with M5 screws (supplied).



Frame for modulo standard table

For sliding area at 875 mm height. Other sliding heights possible on request: please contact us.



In case of addition of low shelves after the construction or in certain configurations, it will sometimes be necessary to order an additional







TLMAL





Tables for lateral connection on modulo table with standard rollers

In a washing up environment, the good connection between the deposit tables and the roller tables is essential to guarantee a good working ergonomics to the users and to allow an optimal sliding of the baskets towards the operator.

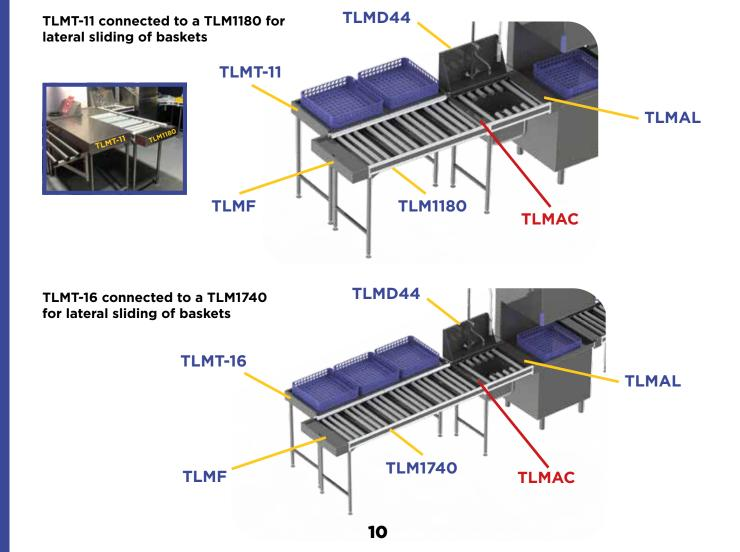
Our Modulo deposit tables are designed to fit perfectly with the roller tables.

Depending on your location (with or without a low wall), our deposit tables can be connected laterally to the roller tables.

Please provide a drawing of your project configuration when ordering, so that we can make the necessary custom adjustements.

Width: 550 mm (for 500 x 500 mm basket) - Other customised widths: please contact us

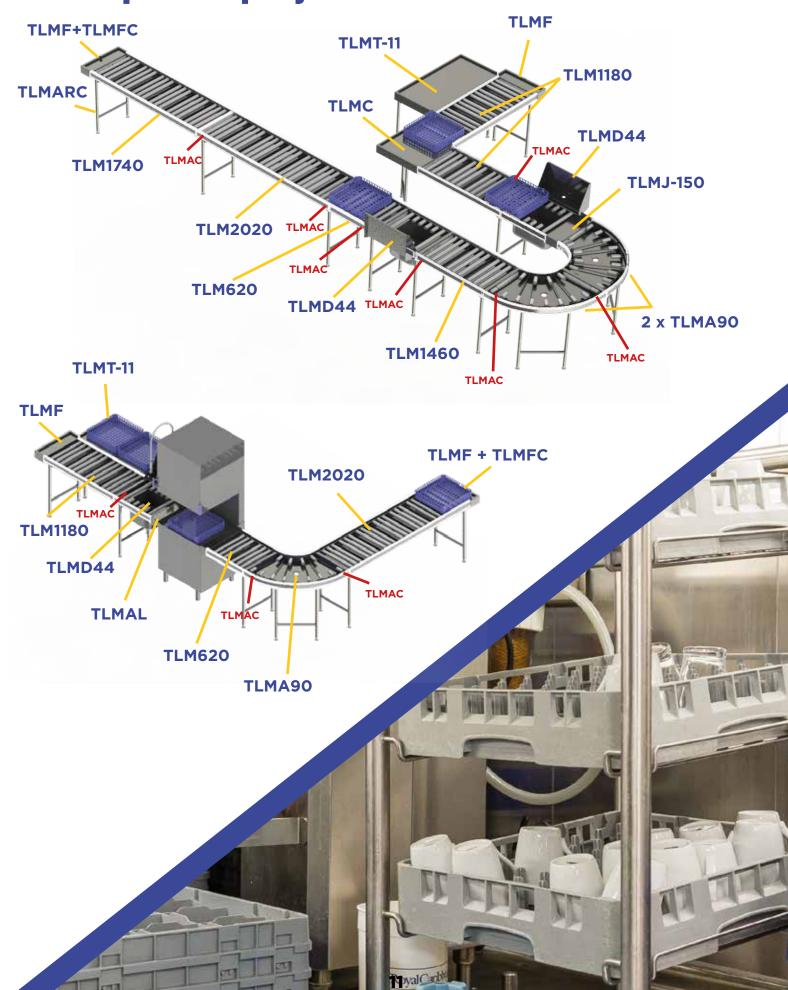
Ref.	Designation Deposit table	Tray dimensions	Number of hoops bases
TLMT-11	for 2 baskets 500 x 500	L 1150 x P 577 mm	2
TLMT-16	for 3 baskets 500 x 500	L 1650 x P 577 mm	2
TLMT-21	for 4 baskets 500 x 500	L 2150 x P 577 mm	3








Examples of projects















sofinor@sofinor.com



+33 3 20 10 34 10



Parc d'activités de la Houssoye Rue Ambroise Paré 59280 Bois-Grenier FRANCE

